Incline Elementary School

2023-2024 SCHOOL PERFORMANCE PLAN



Student Success Goal

Incline Elementary School students will show growth in English Language Arts and Mathematics. As a school, we will move from 40% to 45% proficiency by the end of the school year.

To support students to achieve this goal, we will:

- 1. Incline Elementary School will use i-Ready instructional tool to help provide individualized instruction to each student.
- 2. Incline Elementary School will provide STEM based instruction for students.
- 3. Each grade level team will meet weekly to plan high quality instruction that is engaging for students.

Student, Staff, and Family Partnerships Goal

Incline Elementary School will decrease the percentage of Chronic Absenteeism. Incline Elementary School will incorporate additional Social Emotional Learning practices and positive incentives to help encourage positive attendance.

To support students and families to achieve this goal, we will:

- 1. Provide Professional Learning opportunities around SEL strategies.
- 2. Integration of SEL practices into the classroom setting, using Sanford Harmony as a resource.
- 3. Implement Home Visits to build community and relationships between the school and home.

Resources for Parents and Families

Quick Tips for Parents and Families

Get involved! Contact Kathy O'Connor for information about volunteering with our school.

Stay connected! Let the front office know if your phone number, email or home address has changed.

Know your child's teachers! We are here to support your child's learning journey.

Resource Links

Infinite Campus Parent Portal

See your child's grades, assignments, attendance information and important updates

www.washoeschools.net/ICparent

Family Resource Centers

Basic needs assistance, resource referrals, and help with accessing services like SNAP

www.washoeschools.net/FRC

Care Solace

Free and confidential help to access mental health care providers in your community

www.washoeschools.net/Care

Incline Elementary School





OUR WCSD PROMISE

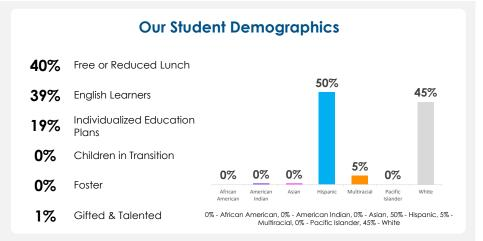
We will know every student by NAME, STRENGTH AND NEED so they graduate prepared for the future they choose and we will deliver on this promise in partnership with our

FAMILIES and COMMUNITY.



Total Enrollment

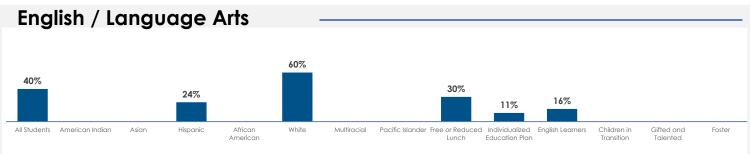
231



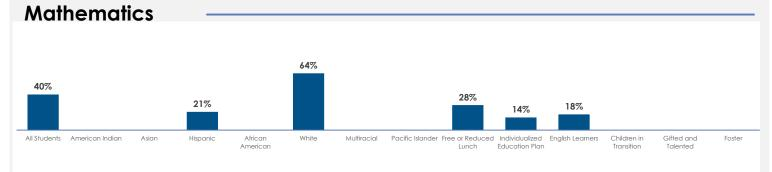


Smarter Balanced Assessment Percent Achieving 'At or Above' Standard





English / Language Arts: Percentage achieving "At or Above" standard (2022-2023): 40% - All Students, * - American Indian, * - Asian, 24% - Hispanic, * - African American, 60% - White, * - Multiracial, * - Pacific Islander, 30% - Free or Reduced Lunch, 11% - Individualized Education Plan, 16% - English Learners, * - Children in Transition, * - Gifted and Talented, * - Foster



Mathematics: Percentage achieving "At or Above" standard (2022-2023): 40% - All Students, * - American Indian, * - Asian, 21% - Hispanic, * - African American, 64% - White, * - Multiracial, * - Pacific Islander, 28% - Free or Reduced Lunch, 14% - Individualized Education Plan, 18% - English Learners, * - Children in Transition, * - Gifted and Talented, * - Foster



13%

Percentage of students achieving 'At or Above' Standard



24%

Percentage of students missing 10% or more of school days

Scan to see more data!



^{*} Data are intentionally left blank when the student population that makes up the data point are less than 10 (N < 10).